DEPARTMENT OF ENVIRONMENTAL SERVICES
BUREAU OF OPERATIONS AND PARKS
BUILDING SERVICES DIVISION
STOCKROOM INVENTORY OBSERVATION

Office of Public Integrity Date: January 12, 2014

I. EXECUTIVE SUMMARY

The Office of Public Integrity (OPI) observed the annual physical inventory of the Bureau of Operations and Parks, Building Services Division stockroom on October 31, 2014. The results of the review indicate that Building Services maintains adequate inventory control.

◆ The Office of Public Integrity noted variances in 1% of our sample selection indicative of differences between the physical counts and the quantities recorded in the perpetual records.

II. <u>BACKGROUND, OBJECTIVES AND SCOPE</u>

A. Assignment

The Office of Public Integrity routinely observes and participates in annual physical inventories of various City stockrooms. Building Services conducted its annual physical inventory on October 31, 2014. Public Integrity participated in this count at the request of the Department of Environmental Services.

B. Background

The Building Services Division maintains City-owned buildings. This includes providing custodial services, repairs and renovations. Typical functions include installing, operating, and maintaining heating, ventilating, and air conditioning systems, and performing carpentry, masonry, electrical, and minor plumbing repairs. Building Services stores and manages an inventory of supplies and materials necessary to perform these maintenance functions. As of October 31, 2014, the inventory was comprised of 5,431 line items valued at \$962,460.06. Stockroom personnel utilize an automated inventory system that assists in controlling quantities and providing various management information. A perpetual inventory record is an essential feature of this system.

C. Objectives and Scope

The objectives of this review are to assure an accurate and complete physical inventory count and to assess the effectiveness of inventory controls.

Management is responsible for establishing and maintaining a system of internal accounting and administrative control. Fulfilling this responsibility requires estimates and judgments by management to assess the expected benefits and related costs of control procedures. The objectives of a system are to provide management with reasonable, but not absolute, assurance that assets are safeguarded against loss from unauthorized use or disposition, and that transactions are executed in accordance with management's authorization and recorded properly to permit the preparation of accurate, informative reports that are fairly stated.

Because of inherent limitations in any system of internal accounting and administrative control, errors or irregularities may nevertheless occur and not be detected. Also, projection of any system evaluation to future periods is subject to the risk that procedures may become inadequate because of changes in conditions or that the degree of compliance with procedures may deteriorate.

The recommendation presented in this report includes the more significant area of potential improvement that came to our attention during the course of the examination, but does not include all possible improvements that a more extensive review might develop.

III. RESULTS OF REVIEW

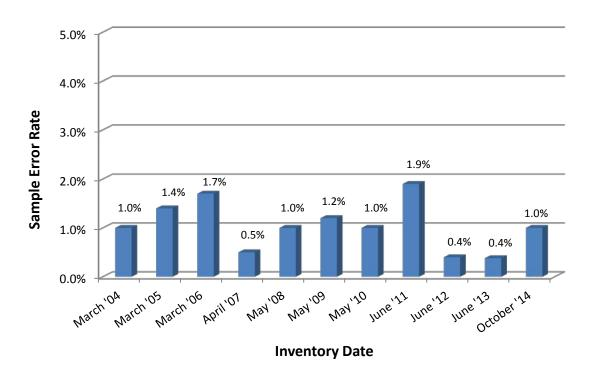
The results of this physical inventory indicate that Building Services personnel have continued to maintain adequate control over the inventory.

A. <u>Variance Analysis</u>

Public Integrity selected a statistical sample of items included in the stockroom inventory. The sample selection assures proper representation throughout the entire population of inventory items and accurately projects the results against the entire inventory. The range of unit costs included in the sample extends from \$.05 to \$799.05. OPI compared the actual count of each of these selected items to perpetual records and noted any variances.

Of the 182 inventory items tested in the sample, variances exist in two items. This represents a sample error rate of 1%. The following graph presents historical error rates as a reference.

Building Services Division Stockroom Inventory Sample Error Rate Percentages



The attached table presents the variance analysis of the statistical sample selection for the two items in which a variance exists. It demonstrates individual variances between actual physical counts and quantities recorded in the perpetual records, and presents positive and negative variances separately. To eliminate counting errors, Building Services personnel counted twice all items in which material differences existed between the quantities recorded in the perpetual records and quantities counted at the physical inventory.

When Public Integrity extends the sample error rate of 1% to the entire population of 5,431 different stock items, the projection indicates that the actual number of errors in the population of stock items is in the range of 5 to 190 item types. When comparing the current error rate of 1% to the prior error rates of 0.4% in 2013, 0.4% in 2012, 1.9% in 2011 and .95% in 2010 it appears that, based on the results of the sample selection, Building Services personnel have continued to maintain adequate control over the stockroom inventory. Additionally, it appears that the implementation of cycle counts throughout the year assists in achieving and maintaining the lower variance rates.

♦ <u>RECOMMENDATION</u>

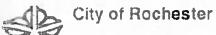
Building Services should continue to make inventory control a priority.

IV. <u>DEPARTMENTAL RESPONSE</u>


The response of the Department of Environmental Services follows.

Department of Environmental Services Building Services Division Stockroom Inventory – October 31, 2014 Schedule of Items with Variances Only

		Booked	Actual					
Stock	Part	Quantity	Quantity	Item Count Variance		Unit	Dollar Variance	
<u>Number</u>	<u>Description</u>	On Hand	On Hand	<u>Over</u>	<u>Short</u>	Cost	Over	<u>Short</u>
59093	Vac Clnr Belt Sanitaire	64	58		6	\$ 1.07		\$-6.42
29305	Wiremold Power Pole	<u>10</u>	<u>12</u>	<u>2</u>	_	\$132.00	<u>\$264.00</u>	
		<u>74</u>	<u>70</u>	<u>2</u>	<u>6</u>		<u>\$264.00</u>	<u>\$-6.42</u>
Net Variance								<u>\$257.58</u>



Inter-Departmental Correspondence



To:

Daniel Mastrella, Office of Public Integrity

From:

Norman H. Jones, Commissioner of Environmental Services

Date:

December 31, 2014

Subject:

Results of Building Services Inventory Audit

I have reviewed the audit report for Building Services Division's Stockroom. I agree with your assessment that Building Services' personnel have maintained adequate inventory control. Of the 182 inventory items tested in the sample, variances existed in two items. The inventory that took place on October 31, 2014 resulted in a variance of 1% of the sample selection.

Environmental Services will continue to make inventory control a priority in the department.

cc:

Karen St. Aubin Michael Quattrone Tom Graves Department Copy